

Copyright © 2020 by Lavi Institute

All rights reserved. No part of this publication may be reproduced or transmitted in any form or by any means, electronic or mechanical, including photocopy, recording, or any information storage and retrieval system, without permission in writing from the copyright owner.

TABLE OF CONTENTS

About	the Author
Ackno	wledgements
Chapte	er:
1.	Overview of the IMPACT Articulation and Phonology Rating Scale
2.	Theoretical Background of the IMPACT Rating Scale
3.	Administration and Scoring Procedures
4.	Standardization and Normative Information
5.	Reliability and Validity
6.	Highlights
7.	Case Studies
Refere	nces

About the Author

Adriana Lavi, PhD, CCC-SLP is a licensed speech-language pathologist and a pioneer in the development of speech and language video-based assessment tools. She is the creator and author of the Clinical Assessment of Pragmatics (CAPs), as well as Video Assessment Tools, an online assessment platform that features the Articulation and Phonology Video Assessment Tool, the IMPACT Social Communication Rating Scale, the IMPACT Articulation and Phonology Rating Scale, etc. Additionally, Dr. Lavi is the creator of the Video Learning Squad, an online therapy platform that features the Social Squad and Stutter Squad.

For over a decade, Dr. Lavi owned Go2Consult where she supervised 35+ speech-language pathologists and clinical fellows across Southern California. Dr. Lavi has also served as an Assistant Professor at the Department of Communicative Disorders at Loma Linda University, and is the founder of the Lavi Institute for Research and Professional Development. She earned a master's degree in speech-language pathology from California State University at Sacramento and a PhD degree in Rehabilitation Sciences with an emphasis in speech-language pathology from Loma Linda University. Dr. Lavi was one of three students selected by the Bureau of Educational and Cultural Affairs of the US Department of State from the country of Moldova to study in the US in 2000. She has lived through and understands the culture of poverty. Her professional career has always focused on service delivery for students from low-income backgrounds. Dr. Lavi is the proud mother of four young, highly energetic boys.

Technical Publications Writer

Charlotte Granitto, MS, CCC-SLP is a licensed speech-language pathologist and technical publications writer. She works as part of the Lavi Institute team and focuses on the research and development of video-based assessments and treatments for individuals with speech and language disorders. Charlotte also has experience working in a clinic, hospital, and school setting as a rehabilitation therapist and speech-language pathologist. She earned a Bachelor of Art's degree in Psychology with a focus in research from Wilfrid Laurier University and earned a Master's degree in Education specializing in speech-language pathology from the State University of New York at Buffalo State.

Acknowledgements

Sincere appreciation is extended to the families and children who generously offered their time and effort. Additional thanks goes to the expert panel and speech-language pathologists who field-tested the children.

Overview of the Rating Scale

IMPACT Articulation and Phonology Rating Scale Description

he *IMPACT Articulation and Phonology Rating Scale* is a norm-referenced articulation and phonology rating scale for children and young adults ages 5 through 21 years old. It is composed of 30-35 test items, and has three separate forms to be completed by clinician, parent(s), and teacher(s). It is an accurate and reliable assessment tool that provides valid results on informal observations of speech characteristics, social interactions, academic life, and home/after school life. Normative data of this test is based on a nationally representative sample of 1403 children and young adults in the United States.

The IMPACT Model

The IMPACT model was developed based on current literature and examination of real-world challenges faced by individuals with speech and language impairments such as school demands and social interactions. This model was designed to analyze the real-life authentic observations of teachers, parents, and clinicians. The IMPACT model uses a contextualized, whole language approach to see the impact and the outcome of a speech and/or language impairment on education and social interactions.

IMPACT Articulation and Phonology Rating Scale Areas

The test is composed of four areas: speech characteristics, social interactions, academic and home/after school life.

Testing Format

The IMPACT Articulation and Phonology Rating Scale is composed of 30-35 test items. The test uses a series of items that asks the rater to score on a 4-point scale ("never," "sometimes," "often," and "typically"). The rating scale yields an overall percentile and standard score. While completing this checklist, examinees are able to watch videos that will guide them by providing specific examples of what each question is asking. The videos are there to help examiners along if they have any questions regarding the skill that they are assessing.

Administration Time

Administration time for the rating scale takes approximately 20-25 minutes.

IMPACT Articulation and Phonology Rating Scale Uses and Purpose

Clinicians, parents, and teachers can provide valuable information regarding a student's speech sounds abilities and how speech sound errors may impact the child in both the classroom and in the home environment. *The IMPACT Articulation and Phonology Rating Scale* should be used to evaluate children or young adults who have a suspected or previous diagnosis of a speech sound disorder. This tool will assist in the identification or continued diagnosis of an articulation or phonological disorder. Additionally, this rating scale will help determine if there are any educational or personal impacts. The results of the *IMPACT Articulation and Phonology Rating Scale* provide clinicians information on articulatory and phonological skills of children and young adults. By utilizing the *IMPACT Articulation and Phonology Rating Scale*, we are able to develop a better understanding as to how a student's articulation and phonology skills may impact their academic performance and progress in school.

Code of Federal Regulations – Title 34: Education

34 C.F.R. §300.7 Child with a disability. (c) Definitions of disability terms. (11) Speech or language impairment means a communication disorder, such as stuttering, impaired articulation, a language impairment, or a voice impairment, that adversely affects a child's educational performance.

The Individual's with Disabilities Act (IDEA, 2004) states that when assessing a student for a speech or language impairment, we need to determine whether or not the impairment will negatively impact the child's educational performance. In order to determine whether an articulation or phonology impairment exists, we can collect a speech sample of the individual, and analyze intelligibility and the impact of the impairment on academic success.

Importance of Observations and Rationale for a Rating Scale

A speech and language evaluation should include systematic observations and a contextualized analysis that involves multiple observations across various environments and situations (Westby et al., 2003). According to IDEA (2004), such types of informal assessment must be used in conjunction with standardized assessments. Section. 300.532(b), 300.533 (a) (1) (I, ii, iii); 300.535(a)(1) of IDEA states that, "assessors must use a variety of different tools and strategies to gather relevant functional and developmental information about a child, including information provided by the parent, teacher, and information obtained from classroom-based assessments and observation." By using both formal and informal assessments, clinicians are able to capture a larger picture of a student's speech abilities. By observing a child's speech sounds via informal observation, examinees (i.e., clinician, teacher, and parent) can observe the types of sound errors a student makes, as well as the potential impact the speech sound disorder may have on a child's academic and social life. When we consider a formal articulation assessment, it may be difficult for clinicians to observe and gauge the impact of these errors on a student's everyday life. Parent and teacher input can be beneficial during a speech assessment because it allows for the observations to take place in an authentic setting. Additionally, the examiners are already

familiar with the child and may know what to look for which, creates a true representation of the child's speech skills. *The IMPACT Articulation and Phonology Rating Scale* provides us with clinician, parent, and teacher observations and perspectives of a child's speech sound ability. When given the guidelines of what to look for, parents will be able to provide numerous examples of their child's speech sound ability or errors and the impact of these errors. These speech sound errors and the impact of these errors may not be so easily observed during clinical assessment and observation. Furthermore, it can be important to obtain information on how a child engages with their family, friends, and peers during familiar tasks in order to gain ecologically and culturally valid information on how a child functions and communicates on a day-to-day basis (Jackson, Pretti- Frontczak, Harjusola-Webb, Grisham-Brown, & Romani, 2009; Westby, Stevens, Dominguez, & Oetter, 1996).

During assessment and intervention planning, it is important to consider how articulation and phonology may adversely affect educational performance and a child's social interactions. Speech sound disorders encompass speech related delays, disorders, and impairment (McLeod & Baker, 2017). Previous research has suggested that speech sound disorders can negatively impact a child's academic skills as well as their social and personal life. For example, students with speech sound disorders may have difficulty with phonological awareness, reading, and spelling (Peterson, Pennington, Shriberg, & Boada, 2009; Bird, Bishop, Freeman, 1995; Nathan, Stackhouse, Goulandris, & Snowling, 2004; Anthony, Aghara, Dunkelberger, Anthony, Williams & Zhang, 2011). Additionally, these students may interact with their peers less due to fears of being made fun of or being bullied.

2

Theoretical Background of the IMPACT Articulation and Phonology Rating Scale

arly on in childhood, school plays a significant role in a child's development, and will have a significant impact on a child's educational achievement, future, and society (Grunewald & A Rolnick, 2007). By the time children reach school age, most are considered to be competent communicators, however, some children's speech and language skills are behind those of their peers (McLeod & McKinnon, 2007). Articulation and phonological disorders are often diagnosed in preschool and school-aged children between 2:0 and 21:0 years old. These speech sound disorders can result in negative impacts on a student's academics (Peterson, Pennington, Shriberg, & Boada, 2009; Nathan, Stackhouse, Goulandris, & Snowling, 2004) and can also limit their interactions with others in social and learning environments (McCormack, McLeod, McAllister & Harrison, 2009; McLeod, Daniel & Barr, 2013). Research has suggested that students with articulation and phonological disorders may fall behind their peers in areas such as reading and writing (Aram & Nation, 1980; King, Jones, Lasky, 1982; Hall & Tomblin, 1978). For example, preschool children with speech sound disorders are at a higher risk for difficulties with phonological awareness, which can lead to difficulties with spelling and reading (Peterson, Pennington, Shriberg, & Boada, 2009; Bird, Bishop, Freeman, 1995; Nathan, Stackhouse, Goulandris, & Snowling, 2004). Additionally, McLeod, Daniel, and Barr (2013) found that when children with speech sound disorders are in public settings, they may become frustrated and develop avoidant behaviors including withdrawal in public environments. Parents reported that when their children were in public situations, they felt the need to protect their children in response to the reactions of others, specifically in relation to their child's social and emotional wellbeing (McLeod, Daniel, & Barr, 2013).

There is a need for formal and informal assessment tools that aid in the identification of articulation and phonological disorders because without appropriate assessment and intervention, there can be serious negative impacts to a child's development. Speech sound disorders can have adverse effects on various aspects of language development, as well as academic performance, and peer relationships. For example, a child who feels embarrassed about their speech sounds may avoid social situations or conversations that require them to verbally communicate, which may result in a social language impairment. It is important that speech and language assessments be efficient and accurate to best serve our students. By assessing students with the *IMPACT Articulation and Phonology Rating Scale*, speech-language pathologists, teachers, and parents can observe children in their various environments and

identify those individuals who have a suspected or an existing diagnosis of a speech sound disorder and the impact these disorders will have on the child.

Contextual Background for Rating Scale Areas

A speech sound disorder is a widely used term that encompasses the difficulty, or combination of difficulties, with perception, production, and/or phonological representation of speech sounds and speech segments (American-Speech-Hearing Association [ASHA], 2016). When the cause of speech sound disorders is unknown, they are referred to as either articulation or phonological disorders. Articulation errors may result in sound distortions, substitutions, and omissions of individual speech sounds (ASHA, 2016). Phonological errors are often described as predictable and result from difficulties in the comprehension and use of a speech sound system and it's governing rules (Bauman-Waengler, 2004). For example, a child with a phonological disorder may engage in gliding or stopping of speech sounds.

A recent study found that in the United States of America, three-quarters of 6,624 pre-kindergarten students that were enrolled in education-based programs across 25 states received speech-language pathology services for "articulation/intelligibility" (Mullen & Schooling, 2010). When compared to typically developing children, these students with speech sound disorders are at higher risk for reduced educational and social outcomes (Felsenfeld, Broen & McGue, 1992; 1994; McCormack, McLeod, McAllister, & Harrison, 2009). These children may have increased difficulties with phonological awareness, spelling, and reading (Peterson, Pennington, Shriberg, & Boada, 2009; Bird, Bishop, Freeman, 1995; Nathan, Stackhouse, Goulandris, & Snowling, 2004; Anthony, Aghara, Dunkelberger, Anthony, Williams & Zhang, 2011; Leitão & Fletcher, 2004; McLeod & Baker, 2017). As a result, these students are more likely to require additional support at school (Felsenfeld et al., 1994). Additionally, these children are more likely to experience frustration (McCormack, McLeod, McAllister & Harrison, 2010) and are more likely to be bullied (Sweeting & West, 2001). Students with speech-sound disorders may feel at ease at home with people they are familiar with, and feel more reserved in public spaces with unfamiliar people (McLeod, Daniel & Barr, 2013). Because of these factors, the IMPACT Articulation and Phonology Rating Scale has clinicians, teachers, and parents look at a child's speech characteristics, as well as the impact of a speech disorder on a child's social interactions, academic life, and home/after school life.

Part of the current assessment tool asks clinicians to observe how often students make phonological errors. Table 1.1 reviews common phonological processes.

Table 1.1 Phonological Processes			
Phonological Process	Definition/Example		
Backing	An alveolar sound (e.g., /t/ and /d/) is substituted with a velar sound (e.g., /k/ and /g/)		
Fronting	A velar or palatal sound (e.g., $/k/$, $/g/$, and $/\int/$) is substituted with an alveolar sound (e.g., $/t/$, $/d/$, and $/s/$)		
Gliding	An /r/ becomes a /w/, or /l/ becomes a /w/ or /j/ sound		
Stopping	A fricative (e.g., /f/ or /s/) or affricate (e.g., /tʃ/) is substituted with a stop consonant (e.g., /p/ or /d/)		

Affrication	A nonaffricate is replaced with an affricate (e.g., /tʃ/)
Deaffrication	An affricate (e.g., $/t J)$) is replaced with a fricative or stop (e.g., $/J$)
Alveolarization	A nonalveolar (e.g., $/\int/$, $/m/$) sound is substituted with an alveolar sound (e.g., $/t/$, $/n/$)
Depalatalization	A palatal sound (e.g., $/$ is substituted with a nonpalatal sound (e.g., $/$ t/)
Assimilation	A consonant sound starts to sound like another sound in the word
Denasalization	A nasal consonant (e.g., /m/ or /n/) changes to a nonnasal consonant (e.g., /b/ or /d/)
Reduplication	A complete or incomplete syllable is repeated
Cluster Reduction	A consonant cluster is reduced to a single consonant
Initial Consonant Deletion	The initial consonant in a word is left off
Final Consonant Deletion	The final consonant in a word is left off
Syllable Deletion	The weak syllable in a word is deleted
Epenthesis	A sound is added between two consonants, typically the "uh" sound

3

Administration and Scoring Procedures

he following testing guidelines represent specific administration and scoring procedures for the *IMPACT Articulation and Phonology Rating Scale*. These procedures are considered best professional practice required in any type of rating scale as described in the Standards for Educational and Psychological Testing (American Educational Research Association, American Psychological Association, & National Council on Measurement in Education [AERA, APA, and NCME], 2014).

Examiner Qualifications

Professionals who are formally trained in the ethical administration, scoring, and interpretation of assessment tools and who hold appropriate educational and professional credentials may administer the *IMPACT Articulation and Phonology Rating Scale*. Qualified examiners include speech-language pathologists, clinical fellows and graduate students in speech-language pathology. It is a requirement to read and become familiar with the administration, recording, and scoring procedures before using this rating scale and asking parents and teachers to complete the rating scales.

Confidentiality Requirements

As described in Standard 6.7 of the Standards for Educational and Psychological Testing (AERA et al., 2014), it is the examiner's responsibility to protect the security of all testing material and ensure confidentiality of all testing results.

Eligibility for Testing

The *IMPACT Articulation and Phonology Rating Scale* is appropriate to use for individuals between the ages of 5-0 and 21-0 years of age. This rating scale is designed for individuals who are suspected of or who have been previously diagnosed with a speech sound disorder. The rating scale also addresses the potential impact that an articulation or phonological disorder may have on a child.

Testing Time

Administration of the clinician, teacher, and parent rating scale takes approximately 20-25 minutes respectively.

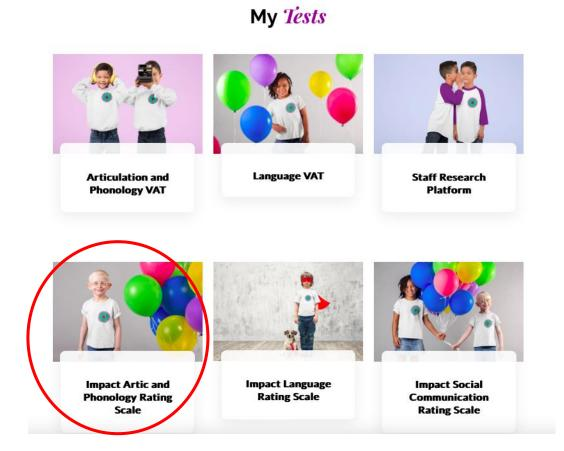
Test Materials

The *IMPACT Articulation and Phonology Rating Scale* consists of three observational rating scales, one for clinician, one for parent, and one for the teacher. All rating scales and scale converting software is available on the *Video Assessment Tools* website at: www.vidoassessmenttools.com

Accessing Clinician, Parent, and Teaching Rating Forms online

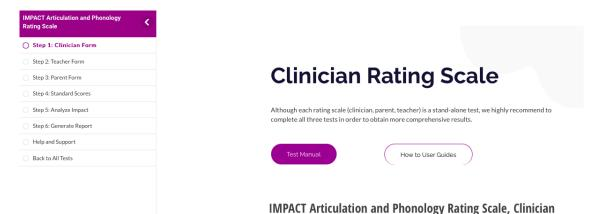
Begin by logging onto your account at: www.VideoAssessmentTools.com Go to "Administer Tests"

Select the IMPACT Articulation and Phonology Rating Scale by clicking on the picture.



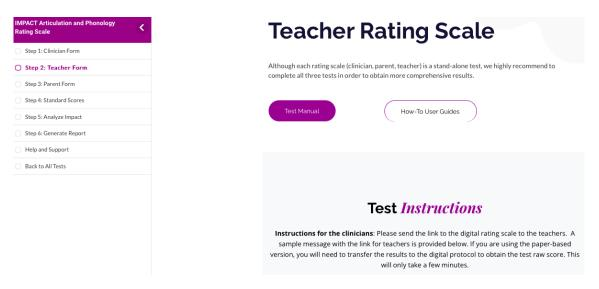
Administration Instructions

Step 1: Complete the Clinician Rating Scale.



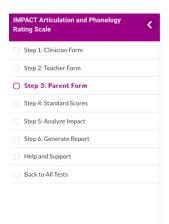
Step 2: Send an email/text message to the student's teacher with the link to the "Teacher Rating Scale" that can be completed online. Explain to the teacher (a template of the email with the explanation is provided in step 2) that there are accompanying videos that he/she can watch that will provide examples of what each question is asking. After completing the rating scale, ask the teacher to type in the SLP's, or other qualified examiner's, email address in the provided box (at the bottom of the form), or, ask the teacher to return the hard copy form back to the SLP/examiner if it was printed.

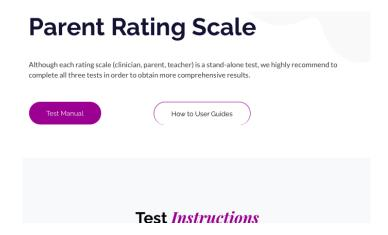
Once you have received the form back from the teacher, use the online tab to obtain a standard score and percentile rank.



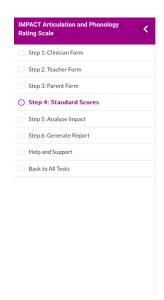
Step 3 (NOW available in Spanish): Send an email/text message to the student's parent(s) with the link to the "Parent Rating Scale" that can also be completed online. Explain to the parent (a template of the email with the explanation is provided in step 3) that there are accompanying videos that he/she can watch that will provide examples of what each question is asking. After completing the rating scale, ask the parent to type in the SLP's, or other qualified examiner's, email address in the provided box (at the bottom of the form), or, ask the parent to return the hard copy form back to the SLP/examiner if it was printed.

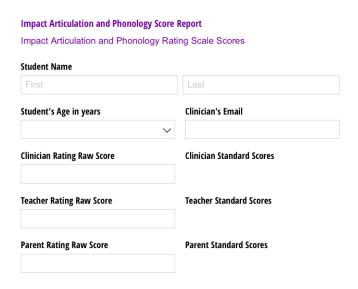
Once you have received the form back from the parent, use the online tab to obtain a standard score and percentile rank.



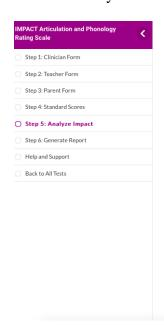


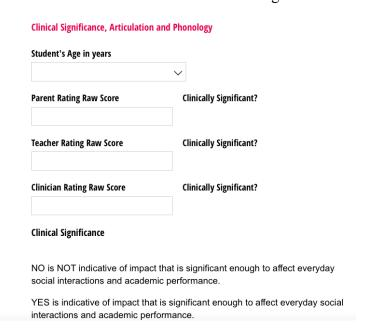
Step 4: Use the Standard Score Converter to obtain a standard score and percentile rank.





Step 5: Use the "Analyze the IMPACT Scores" tab to determine if there is clinical significance.

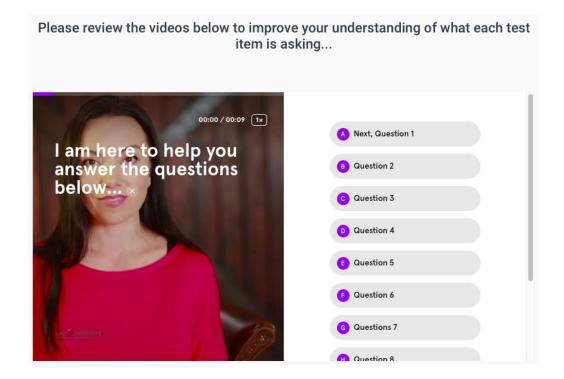




Step 6: Use the optional report generator to assist you in writing the articulation write-up portion of your evaluation.

Rating Scale Item Clarification

The clinician, parent, and teaching rating scale forms are accompanied with videos to clarify test items if there is uncertainty over what each test item is evaluating. Clinicians are asked to remind parents and teachers to review the videos on the website if they need clarification or examples of what each test item is addressing.



Chapter

Standardization and Normative

Information

he normative data for the *IMPACT Articulation and Phonology Rating Scale* is based on the performance of 1403 examinees across 11 age groups (shown in Table 4.1) from 17 states across the United States of America (Arizona, California, Colorado, Nevada, Idaho, Illinois, Iowa, Kansas, Ohio, Minnesota, Florida, New York, Pennsylvania, Florida, South Carolina, Texas, Washington).

Table 4.1					
Representation of the Sample, by Age Group					
Age Group	Age	N	%		
1	5-0 to 5-11	136	9.5		
2	6-0 to 6-11	127	9		
3	7-0 to 7-11	134	9.5		
4	8-0 to 8-11	121	9		
5	9-0 to 9-11	119	8.5		
6	10-0 to 10-11	128	9		
7	11-0 to 11-11	131	9		
8	12-0 to 12-11	119	8.5		
9	13-0 to 13-11	125	9		
10	14-0 to 14-11	121	9		
11	15-0 to 21-0	142	10		
Total Sample		1403	100%		

The data was collected throughout the 2016-2020 school years by 34 state licensed speech-language pathologists (SLPs). The SLPs were recruited through Go2Consult Speech and Language Services, a speech-language pathology services and nonpublic agency certified by the CA Department of Education in conjunction with the Lavi Institute, an ASHA approved CE provider. All standardization project procedures were reviewed and approved by IntegReview IRB (now known as Advarra), a fully AAHRPP-accredited independent review board that provides ethical review for all phases of industry-sponsored and federally funded research in the U.S. To ensure representation of the national population, the *IMPACT Articulation and Phonology Rating Scale* standardization sample was selected to match the US Census data reported in the ProQuest Statistical Abstract of the United States (ProQuest, 2017). The sample was stratified within each age group by the following criteria: gender, race or ethnic group, and geographic region. The demographic table below (Table 4.2) specifies the distributions of these characteristics and shows that the normative sample is nationally representative.

Table 4.2			
Demographics of the Normativ	ve Sample vs. US I	Population	
Normative Sample Size = 1403	}		
Demographic	N Normative	% Normative Sample	% US
	Sample		Population
Gender			
Male	716	51%	49%
Female	687	49%	51%
Total	1403	100%	100%
Race			
White	884	63%	77%
Black	196	14%	13%
Asian	71	5%	4%
Other	70	5%	6%
Hispanic	182	13%	12%
Total	1403	100%	100%
Clinical Groups		none	
	none	none	none
	none	none	none
US Regions	none	none	none
	210	15%	16%
Northeast			
Northeast Midwest	210	15%	16%
	210 295	15% 21%	16% 22%
South	210 295 491	15% 21% 35%	16% 22% 38%
Northeast Midwest South West	210 295 491 407	15% 21% 35% 29%	16% 22% 38% 24%
Northeast Midwest South West	210 295 491 407	15% 21% 35% 29%	16% 22% 38% 24%
Northeast Midwest South West	210 295 491 407	15% 21% 35% 29%	16% 22% 38% 24%
Northeast Midwest South West Total Parents' Educational Level	210 295 491 407	15% 21% 35% 29%	16% 22% 38% 24%
Northeast Midwest South West Total Parents' Educational Level Four years of college or more	210 295 491 407 1403	15% 21% 35% 29% 100%	16% 22% 38% 24% 100%
Northeast Midwest South West Total Parents' Educational Level Four years of college or more Some college	210 295 491 407 1403	15% 21% 35% 29% 100%	16% 22% 38% 24% 100%
Northeast Midwest South West Total Parents' Educational Level Four years of college or more	210 295 491 407 1403	15% 21% 35% 29% 100%	16% 22% 38% 24% 100%

Criteria for inclusion in the normative sample

A strong assessment is one that provides results that will benefit the individual being tested or society as a whole (American Educational Research Association, American Psychological Association, & National Council on Measurement in Education [AERA, APA, and NCME], 2014). One way we can tell if an assessment is strong, is if it includes adequate norms. Previous research has suggested that utilizing a normative sample can aid in the identification of a disability. Research has also suggested that the inclusion of children with disabilities may negatively impact the test's ability to differentiate between

children with disorders and children who are typically developing (Peña, Spaulding, & Plante, 2006). Since the purpose of the *IMPACT Articulation and Phonology Rating Scale* is to help to identify students who present with speech sound disorders, it was critical to exclude students from the normative sample who have diagnoses that are known to influence speech production (Peña, Spaulding, & Plante, 2006). Students who had previously been diagnosed with articulation, phonological impairments, or motor planning deficits were not included in the normative sample. Further, students were excluded from the normative sample if they were diagnosed with autism spectrum disorder, intellectual disability, hearing loss, neurological disorders, or genetic syndromes. In order for students to be included in the normative sample for this assessment tool, students must have met criteria of having typical articulation and phonological development, and show no evidence of speech intelligibility difficulties. Thus, the normative sample for the *IMPACT Articulation and Phonology Rating Scale* provides an appropriate comparison group (i.e., a group without any known disorders that might affect articulation/phonology) against which to compare students with suspected disorders.

The *IMPACT Articulation and Phonology Rating Scale* is designed for students who are native speakers of English and/or are English language learners (ELL) who have demonstrated a proficiency in English based on state testing scores and school district language evaluations. Additionally, students who were native English speakers and also spoke a second language were included in this sample.

Norm-referenced testing is a method of evaluation where an individual's scores on a specific test are compared to scores of a group of test-takers (e.g., age norms) (AERA, APA, and NCME, 2014). Clinicians can compare clinician, teacher, and parent ratings on the *IMPACT Articulation and Phonology Rating Scale* to this normative sample to determine whether a student is scoring within normal limits or, if their scores are indicative of a speech sound disorder. Administration, scoring, and interpretation of the *IMPACT Articulation and Phonology Rating Scale* must be followed in order to make comparisons to normative data. This manual provides instructions to guide examiners in the administration, scoring, and interpretation of the rating scale.

5

Validity and Reliability

his section of the *IMPACT Articulation and Phonology Rating Scale* manual provides information on the psychometric characteristics of validity and reliability. Validity helps establish how well a test measures what it is supposed to measure and reliability represents the consistency with which an assessment tool measures a certain ability or skill. The first half of this chapter will evaluate content, construct, criterion, and clinical validity of the *IMPACT Articulation and Phonology Rating Scale*. The second half of the chapter will review the consistency and stability of the *IMPACT Articulation and Phonology Rating Scale* scores, in addition to test retest and inter-rater reliability.

Validity

Validity is essential when considering the strength of a test. Content validity refers to whether the test provides the clinician with accurate information on the ability being tested. Specifically, content validity measures whether or not the test actually assesses what it's suppose to. According to McCauley and Strand (2008), there should be a rationalization of the methods used to choose content, expert evaluation of the test's content, and an item analysis.

Content-oriented evidence of validation addresses the relationship between a student's learning standards and the test content. Specifically, content-sampling issues look at whether cognitive demands of a test are reflective of the student's learning standard level. Additionally, content sampling may address whether the test avoids inclusion of features irrelevant to what the test item is intended to target.

Single-cut Scores

It is common to use single cut scores (e.g., -1.5 standard deviations) to identify disorders, however, there is evidence that advises against using this practice (Spaulding, Plante, & Farinella, 2006). When using single cut scores (e.g., -1.5 SD, -2.5 SD, etc.), we may under identify students with impairments on tests for which the best-cut score is higher and over identify students' impairments on tests for which the best-cut score is lower. Additionally, using single cut scores may go against IDEA's (2004) mandate, which states assessments must be valid for the purpose for which they are used.

Inclusion/Exclusion Criteria for the Discriminant Analysis and the Group Differences Study

Typically developing participants were selected based on the following criteria: 1) exhibited hearing sensitivity within normal limits; 2) presented with age-appropriate speech and language skills; 3) successfully completed each school year with no academic failures; and 4) attended public school and placed in general education classrooms.

Inclusion criteria for the articulation impairment group was: 1) having a current diagnosis of articulation impairment or delay (based on medical records and/or school-based special education eligibility criteria); 2) currently attending a local public school, and enrolled in the general education classroom; and 3) exhibited hearing sensitivity within normal limits.

Inclusion criteria for the articulation impairment secondary to hearing loss group was: 1) having a current diagnosis of articulation impairment or delay (based on medical records and/or school-based special education eligibility criteria); 2) currently attending a local public school, and enrolled in the general education classroom; and 3) exhibited hearing loss based on medical records and audiologist reports.

Finally, the inclusion criteria for the phonological group was: 1) having a current diagnosis of speech impairment (based on medical records and/or school-based special education eligibility criteria, and exhibiting at least two documented phonological processes that impact speech intelligibility); 2) being enrolled in the general education classroom based on medical records;

Sensitivity and Specificity

Table 5.1 shows the cut scores needed to identify speech sound disorders within each age range. Additionally, this table demonstrates the sensitivity and specificity information that indicates the accuracy of identification at these cut scores. Sensitivity and specificity are diagnostic validity statistics that explain how well a test performs. Vance and Plante (1994) set forth the standard that for an assessment to be considered clinically beneficial, it should reach at least 80% sensitivity and specificity.

Thus, strong sensitivity and specificity (i.e., 80% or stronger) is needed to support the use of a test in its identification of the presence of a disorder or impairment. Sensitivity measures how well the assessment will accurately identify those who truly have a disorder (Dollaghan, 2007). If sensitivity is high, this indicates that the test is highly likely to identify the speech sound disorder, or, there is a low chance of "false positives." Specificity measures the degree to which the assessment will accurately identify those who do not have a disorder, or how well the test will identify those who are "typically developing" (Dollaghan, 2007).

Clinician Rating Scale					
Age group	Cut score	Sensitivity	Specificity	Positive likelihood ratio	Negative likelihood ratio
5:0-5:11	77	.84	.81	4.41	.08
6:0-6:11	78	.86	.94	4.84	.07
7:0-7:11	77	.81	.86	6.31	.09
8:0-8:11	78	.91	.81	4.23	.11
9:0-9:11	77	.83	.93	4.11	.22
10:0-10:11	77	.81	.80	4.22	.08
11:0-11:11	77	.93	.82	4.35	.12
12:0-12:11	77	.91	.83	4.23	.08
13:0-13:11	77	.88	.89	4.44	.18
14:0-14:11	78	.89	.81	4.16	.19
15:0-15:11	78	.91	.89	4.11	.21
16:0-21:0	77	.84	.92	5.51	.13

Note: Age groups 16:0-21:0 are reported together as there were no age-related changes detected after the age of 16. Total N=2790; typically developing group n=1403; clinical group=1387

Teacher Rati	Teacher Rating Scale					
Age group	Cut score	Sensitivity	Specificity	Positive likelihood ratio	Negative likelihood ratio	
5:0-5:11	77	.88	.81	4.85	.09	
6:0-6:11	78	.91	.83	4.07	.11	
7:0-7:11	77	.93	.82	3.87	.08	
8:0-8:11	78	.89	.88	4.23	.12	
9:0-9:11	77	.88	.81	4.12	.08	
10:0-10:11	77	.84	.93	4.45	.12	
11:0-11:11	77	.86	.91	4.22	.19	
12:0-12:11	78	.91	.83	5.19	.19	
13:0-13:11	77	.94	.84	5.58	.08	
14:0-14:11	78	.80	.85	5.11	.12	
15:0-15:11	77	.84	.86	4.33	.07	
16:0-21:0	77	.92	.88	5.41	.17	

Note: Age groups 16:0-21:0 are reported together as there were no age-related changes detected after the age of 16. Total N=2790; typically developing group n=1403; clinical group=1387

Parent Rating Scale						
Age group	Cut score	Sensitivity	Specificity	Positive likelihood ratio	Negative likelihood ratio	
5:0-5:11	77	.88	.83	4.07	.09	
6:0-6:11	78	.84	.88	4.11	.11	
7:0-7:11	77	.91	.91	5.06	.26	
8:0-8:11	77	.95	.84	4.15	.12	
9:0-9:11	77	.83	.83	4.09	.09	
10:0-10:11	78	.93	.81	4.41	.11	
11:0-11:11	77	.88	.84	4.01	.23	
12:0-12:11	78	.89	.88	4.06	.12	
13:0-13:11	77	.94	.94	5.03	.41	
14:0-14:11	77	.88	.93	4.06	.24	
15:0-15:11	77	.83	.85	4.11	.27	
16:0-21:0	77	.91	.84	4.26	.16	

Note: Age groups 16:0-21:0 are reported together as there were no age-related changes detected after the age of 16. Total N=2790; typically developing group n=1403; clinical group=1387

Content Validity

The validity of a test determines how well the test measures what it purports to measure. Validity can take various forms, both theoretical and empirical. This can often compare the instrument with other measures or criteria, which are known to be valid (Zumbo, 2014). For the content validity of the test, expert opinion was solicited. Twenty-two speech language pathologists (SLPs) reviewed the IMPACT Articulation and Phonology Rating Scale. All SLPs were licensed in the state of California, held the Clinical Certificate of Competence from the American Speech-Language-Hearing Association, and had at least 5 years of experience in assessment of children with speech sound disorders. Each of these experts was presented with a comprehensive overview of the rating scale descriptions, as well as rules for standardized administration and scoring. They all reviewed 6 full-length administrations. Following this, they were asked 30 questions related to the content of the rating scale and whether they believed the assessment tool to be an adequate measure of speech sound disorders. For instance, their opinion was solicited regarding whether the questions and the raters' responses properly evaluated the impact of speech sound disorders on educational performance and social interaction. The reviewers rated each rating scale on a decimal scale. All reviewers agreed that the IMPACT Articulation and Phonology Rating Scale is a valid informal observational measure to evaluate speech skills and to determine the impact on educational performance and social interaction, in students who are between the ages of 5 and 21 years old. The mean ratings for the Clinician, Teacher, and Parent rating scales were 29.1±0.8, 28.1±0.7, 27.4±0.4, respectively.

Construct Validity

Developmental Progression of Scores

Articulation and phonology is developmental in nature and skills change with age. Mean raw scores for examinees should increase with chronological age, demonstrating age differentiation. Mean raw scores and standard deviations for the *IMPACT Articulation and Phonology Rating Scale* are divided into eleven age intervals displayed in Table 5.2 below.

Criterion Validity

In assessing criterion validity, a correlation analysis was not possible for the IMPACT Articulation and Phonology Rating Scale when compared to the current body of rating scales. The IMPACT Articulation and Phonology Rating Scale is unique in its content and design. This rating scale cannot be compared to the existing body of rating scales because of its unique focus which is not available within other rating scales.

Group Differences

Since an articulation and phonology assessment tool is designed to identify those examinees with articulation and/or phonological impairments, it would be expected that individuals identified as likely to exhibit articulation/phonological impairments would score lower than those who are typically developing. The mean for the outcome variables (Clinician, Teacher, and Parent ratings) were compared among the three clinical groups and the typically developing group of examinees using Kruskal Wallis analysis of variance (ANOVA). The level of significance was set at $p \le 0.05$. Table 5.3 reviews the ANOVA, which reveals a significant difference between all three groups.

Table 5.3: Clinician, Teacher, and Parent Rating Scale Comparison across Clinical and <u>Typically-Developing</u> groups (N=212)

Abbreviation: Al, articulation impairment; HL, hearing loss; SIP, speech impairment secondary to phonological <u>processes</u>; TD, typically <u>developing</u>:

^{*}Kruskal-Wallis Analysis of Variance test

	Al	HL	SIP	TD group	p-value*
	group (n=42)	(n=18)	(n=34)	(n=57)	
Clinician a,b,c	72 (4.1)	69 (3.2)	70 (3.1)	100 (0.8)	<.001
Teacher a,b,c	69 (3.4)	67 (4.1)	71 (3.6)	101 (1.0)	<.001
Parent ^{a,b,c}	73 (3.8)	69 (4.2)	69 (0.8)	100 (0.6)	<.001

a significant difference between Al and TD groups

b significant difference between HL and TD groups

significant difference between SIP and TD groups

Standards for fairness

Standards of fairness are crucial to the validity and comparability of the interpretation of test scores (AERA, APA, and NCME, 2014). The identification and removal of construct-irrelevant barriers maximizes each test-taker's performance, allowing for skills to be compared to the normative sample for a valid interpretation. Test constructs and individuals or subgroups of those who the test is intended for must be clearly defined. In doing so, the test will be free of construct-irrelevant barriers as much as possible for the individuals and/or subgroups the test is intended for. It is also important that simple and clear instructions are provided.

Response Bias

A bias is defined as a tendency, inclination, or prejudice toward or against something or someone. For example, if you are interviewing for a new employer and asked to complete a personality questionnaire, you may answer the questions in a way that you think will impress the employer. These responses will of course impact the validity of the questionnaire.

Responses to questionnaires, tests, scales, and inventories may also be biased for a variety of reasons. Response bias may occur consciously or unconsciously, it may be malicious or cooperative, self-enhancing or self-effacing (Furr, 2011). When response bias occurs, the reliability and validity of our measures is compromised. Diminished reliability and validity will in turn impact decisions we make regarding our students (Furr, 2011). Thus, psychometric damage may occur because of response bias. *Types of Response Biases*

Acquiescence Bias ("Yea-Saying and Nay-Saying") refers to when an individual consistently agrees or disagrees with a statement without considering what the statement means (Danner & Rammstedt, 2016).

Extremity Bias refers to when an individual consistently over or underuses "extreme" response options, regardless of how the individual feels towards the statement (Wetzel, Lüdtke, Zettler, & Bohnke, 2016).

Social desirability Bias refers to when an individual responds to a statement in a way that exaggerates his or her own positive qualities (Paulhus, 2002).

Malingering refers to when an individual attempts to exaggerate problems, or shortcomings (Rogers, 2008). *Random/careless responding* refers to when an individual responds to items with very little attention or care to the content of the items (Crede, 2010).

Guessing refers to when the individual is unaware of or unable to gage the correct answer regarding their own or someone else's ability, knowledge, skill, etc. (Foley, 2016).

In order to protect against biases, balanced scales are utilized. A balanced scale is a test or questionnaire that includes some items that are positively keyed and some items that are negatively keys. For example, the *IMPACT Articulation and Phonology Rating Scale* items are rated on a 4-point scale ("never," "sometimes," "often," and "typically"). Now, imagine if we ask a teacher to answer the following two items regarding one of their students:

- 1. The student appears confident and eager to communicate when socializing with peers.
- 2. The student does not appear reserved and/or shy when socializing with peers.

Both of these items are positively keyed because a positive response indicates a stronger level of confidence in speech ability. To minimize the potential effects of acquiescence bias, the researcher may revise one of these items to be negatively keyed. For example:

- 1. The student appears reserved and/or shy when socializing with peers.
- 2. The student appears confident and eager to communicate when socializing peers.

Now, the first item is keyed positively and the second item is keyed negatively. The revised scale, which represents a balanced scale, helps control acquiescence bias by including one item that is positively keyed and one that is negatively keyed. If the teacher responded highly on both items, the teacher may be viewed as an acquiescent responder (i.e., the teacher is simply agreeing to items without regard for the content). If the teacher responds high on the first item, and responds low on the second item, we know that the teacher is reading each test item carefully and responding appropriately.

For a balanced scale to be useful, it must be scored appropriately, meaning the key must accommodate the fact that there are both positively and negatively keyed items. To achieve this, the rating scale must keep track of the negatively keyed items and "reverse the score." Scores are only reversed for negatively keyed items. For example, on the negatively keyed item above, if the teacher scored a I ("never") the score should be converted to a I ("typically") and if the teacher scored a I ("sometimes") the score should be converted to a I ("often"). Similarly, the researcher recodes responses of I ("typically") to I ("never") and I ("often") to I ("sometimes"). Balanced scales help researchers differentiate between acquiescent responders and valid responders. Therefore, test users can be confident that the individual reporting is a reliable and valid source.

Inter-rater Reliability

Inter-rater reliability measures the extent to which consistency is demonstrated between different raters with regard to their scoring of examinees on the same instrument (Osborne, 2008). For the *IMPACT Articulation and Phonology Rating Scale*, inter-rater reliability was evaluated by examining the consistency with which the raters are able to follow the test scoring procedures. Two clinicians, two teachers, and two caregivers simultaneously rated students. The results of the scorings were correlated. The coefficients were averaged using the z-transformation method. The resulting correlations for the subtests are listed in Table 5.5.

Table 5.5 Inter-rater Reliability Coefficients, IMPACT Articulation and Phonology Rating Scale				
Rating Scale	Reliability			
Clinician (N=20)	.89			
Teacher (N=20)	.83			

Test-Retest Reliability

This is a factor determined by the variation between scores or different evaluative measurements of the same subject taking the same test during a given period of time. If the test is a strong instrument, this variation would be expected to be low (Osborne, 2008). The *IMPACT Articulation and Phonology Rating Scale* was completed with 47 randomly selected examinees, ages 5-0 through 21-0 over two rating periods. The interval between the two periods ranged from 16 to 20 days. To reduce recall bias, the examiners did not inform the raters at the time of the first rating session that they would be rating again. All subsequent ratings were completed by the same examiners who administered the test the first time. The test-retest coefficients for the three rating scales were all greater than .80 indicating strong test-retest reliability for the *IMPACT Articulation and Phonology Rating Scale*. The results are listed in Table 5.6

Table 5.6						
Test - Retest Rel	liability	7				
	1st Test 2nd Test		t	Completion Coefficient		
Age Groups	N	Mean	SD	Mean	SD	Correlation Coefficient
1,2, & 3	15					
Clinician		101	2	101	1	0.90
Teacher		100	2	101	1	0.96
Parent		100	2	100	2	0.91
4,5, & 6	17					
Clinician		100	2	101	1	0.84
Teacher		101	2	100	1	0.88
Parent		100	2	100	2	0.90
7, 8, 9, 10 & 11	15					
Clinician		100	2	101	1	0.86
Teacher		101	2	100	1	0.82
Parent		101	2	100	2	0.84

Highlights of the IMPACT Articulation and Phonology Rating Scale

The results of the *IMPACT Articulation and Phonology Rating Scale* provide information on a student's speech characteristics, and how speech and phonology impairments may impact children and adolescents' success in school and social situations. Data obtained from the *IMPACT Articulation and Phonology Rating Scale* is useful in determining eligibility criteria for a student with an articulation or phonology impairment.

Strong Psychometric Properties

The *IMPACT Articulation and Phonology Rating Scale* was normed on a nationwide standardization sample of 917 examinees. The sample was stratified to match the most recent U.S. Census data on gender, race/ethnicity, and region. Please refer to Chapter 4 for more information of the standardization process.

The *IMPACT Articulation and Phonology Rating Scale* areas have strong sensitivity and specificity (above 80%), high internal consistency, and test-retest reliabilities. Criterion-related validity studies were conducted during standardization, with over 200 participants. Please refer to Chapter 5 for more information on the summary results of the reliability and validity studies.

The contextual background and theoretical background sections described in Chapters 1 and 2 provide construct validity of the *IMPACT Articulation and Phonology Rating Scale*. Additionally, please refer to chapter 1 for descriptions of speech characteristics and literature reviews to support this the measurements included in this rating scale.

Ease and Efficiency of Administration and Scoring

The *IMPACT Articulation and Phonology Rating Scale* consists of three observational rating scales, one for clinician, one for parent, and one for the teacher. All *IMPACT* rating scales and scale converting software is available on the *Video Assessment Tools* website. Rating scale item clarification videos are also provided on this website. Additionally, an instructional email with a link to the website and rating form is prepared for your convenience to send to teacher and parents. Please review Chapter 3 for more information on the easy and effective administration process.

Case Studies

This section will provide an example of how clinicians and intervention teams can use the results from *The IMPACT Articulation and Phonology Rating Scale* to develop treatment plans for each individual student. We will review two case studies; the first case study will go over a case where the student's primary diagnosis was an articulation disorder. Next, we will review a case study of a student who has a specific learning disability diagnosis and an articulation disorder. For the first case study, the rating scale will aid in the student's eligibility for special education and for the second case study, the rating scale will act to provide information on the child's speech skills and whether he will receive speech and language intervention as a related service. In order to protect the identities of our participants, all names used in the manual are pseudonyms, and minor details have been changed. All data for the *IMPACT Articulation and Phonology Rating Scale* was gathered under a research protocol reviewed and approved by IntegReview IRB, an accredited and certified independent institutional review board. Parent permission and student consent was provided to share these case studies.

Case Study One: Third grade student with an articulation impairment

"Maria" is a 6-year-old girl in the first grade. Maria's teacher referred her for a comprehensive speech and language evaluation in order to determine what support, accommodations, and/or services would be the most effective to assist Maria and her speech development. Maria's teacher had concerns with her speech sound production. To the unfamiliar listener, Maria was 60% intelligible. Maria was making speech sound substitutions in all positions of words. For example, she used /t/ for /k/, /d/ for /g/, and /p/ for /f/. Typically, these phonemes are mastered by 4 years of age.

As part of the comprehensive speech and language evaluation, the SLP included the *IMPACT* Articulation and Phonology Rating Scale to evaluate the potential effects that Maria's speech difficulties may have on her academics and social interactions. Specifically, the rating scale focuses on the following areas: (a) speech characteristics, (b) social interactions, (c) academics, and (d) home/after school life. The speech-language pathologist, Maria's teacher (Mrs. Sanchez), and Maria's mother completed *The IMPACT Articulation and Phonology Rating Scale*.

As part of Maria's speech assessment, the speech-language pathologist conducted an oral mechanism exam. The SLP examined her hard and soft palate, tongue, teeth, and lips. Structure and function was also examined to determine these parts moved adequately for speech and non-speech tasks. A formal articulation assessment was also completed which revealed an articulation disorder.

Clinician Observations while completing the rating scale

The clinician observed Maria on three separate occasions - in her classroom (twice) and at lunch. During the first classroom observation, the clinician observed Maria and her classmates working on an art project. Maria was in a group of four and the group was making a collage about their favorite things. The students were playfully chatting with each other talking about toys and their families as they worked. One of the students was observed asking Maria if she had any brothers and sisters and when she

answered yes to the student, the student asked their names. Maria then listed her two sisters and one brother - Katherine (pronounced as "Tahterine"), Abigail (pronounced as "Abidail"), and Gabriel "pronounced as "Dabriel)." One of the students in the group made a funny face at Maria and Maria then looked down at her desk and appeared embarrassed.

Later on that day, the clinician observed Maria during lunch time with her friends. Maria seemed comfortable amongst her friends and was observed making conversation.

The next day, the clinician stopped by the classroom during a language arts lesson. Maria and her classmates were listening to the teacher read a story followed by questions. Maria kept her eyes on the desk, appearing to avoid eye contact with the teacher. When the teacher called on Maria, she answered very quietly and did not appear confident in her speech. The SLP noted that Maria's answer was correct, and she demonstrated strong listening comprehension skills.

Results of the IMPACT Articulation and Phonology Rating Scale

The SLP gathered the *IMPACT Articulation and Phonology Rating Scale* data from Mrs. Sanchez and Maria's mother and inputted her own rating scale observations on the *Video Assessment Tools* website. The IMPACT calculator indicated that there was a significant impact, meaning that Maria's speech impairment is indicative of/significant enough to affect everyday communication, academic performance, and social interactions.

Intervention Planning

Maria has qualified for speech and language services and her SLP is preparing potential goals to address in therapy. After reviewing the results of her formal assessments and the results from the *IMPACT Articulation and Phonology Rating Scale*, the SLP knows that there needs to be a focus on the early developing sounds of, /k/, /g/, and /f/. The SLP is preparing to create potential goals and present an intervention plan to Maria's IEP team members. With the help of the *IMPACT Articulation and Phonology Rating Scale*, the SLP is able to explain Maria's strengths and weaknesses, as well as how her weaknesses impact her academics and social interactions in the classroom.

The SLP plans to start therapy by using a visual model and cues to teach sounds in insolation (e.g., touch teeth to lips for the "f" sound). Once Maria is able to produce sounds in isolation, the SLP will work on the sound at the word level by first having Maria practice by repeating words and then by naming pictures. Next, Maria will repeat short sentences, and then create her own short sentences.

Case Study Two: Fourth grade student with a specific-learning disability and articulation impairment

"Mathew" is a 10-year-old boy in the fourth grade. Mathew is new to Mountainview Elementary School; he previously attended elementary school out of state. The IEP team has reviewed Mathew's file thoroughly and sees Mathew is eligible for special education services under his specific learning disability and that he is also eligible for speech and language services. Mathew's triennial assessment is just around the corner so the speech-language pathologist and IEP team are preparing his assessments.

Mathew's speech intelligibility is around 65% to the unfamiliar listener, and 75% to a familiar listener. Mathew substitutes "f" and "d" for "th," "w" for "r," "s" for "sh," and "b" for "v." At 10 years of age, Mathew should have all speech sounds.

As part of the comprehensive speech and language evaluation, the SLP has decided to include the *IMPACT Articulation and Phonology Rating Scale* to evaluate the potential effects that Mathew's

speech production difficulties may have on his academics and social interactions. Specifically, the rating scale focuses on the following areas: (a) speech characteristics, (b) social interactions, (c) academics, and (d) home/after school life. The speech-language pathologist, Mathew's teacher (Mr. Lopez), and Mathew's father completed *The IMPACT Articulation and Phonology Rating Scale*.

As part of Mathew's speech assessment, the speech-language pathologist conducted an oral mechanism exam. The SLP examined his hard and soft palate, tongue, teeth, and lips. Structure and function was also examined to determine these parts moved adequately for speech and non-speech tasks. A formal articulation assessment was also completed which revealed an articulation disorder.

Clinician Observations while completing the rating scale

The clinician observed Mathew on three separate occasions - in his classroom, at recess, and at lunch. During the first classroom observation, the clinician observed Mathew and his classmates during a science activity. Mathew was working with his science partner. Mathew was overheard making speech errors and trying to slow down and correct himself. His partner seemed very patient and understanding. Mathew appeared to get frustrated by his speech on two occasions, but was able to calm himself down. After speaking with the teacher, the teacher let the SLP know she purposely paired Mathew with this student because he is very kind and patient with Mathew, and some of the other students are not as "accepting."

At recess time, the SLP observed Mathew playing a game of basketball with his peers. He did not appear to initiate any conversations and responded minimally to comments and questions. It appeared that Mathew was avoiding speaking in fears of being made fun of.

The next day, the clinician observed Mathew at lunch with his friends. This observation was similar to the recess observation. Mathew did not appear to speak much and when he did, it was short, brief phrases.

Results of the IMPACT Articulation and Phonology Rating Scale

The SLP gathered the *IMPACT Articulation and Phonology Rating Scale* data from Mr. Lopez and Mathew's father and inputted her own rating scale observations on the *Video Assessment Tools* website. The IMPACT calculator indicated that there was a significant impact, meaning that Mathew's speech impairment is indicative of/significant enough to affect everyday communication, academic performance, and social interactions.

Intervention Planning

Based on the SLP's findings and IEP team decision, Mathew will continue to receive speech and language services at Mountainview Elementary. After reviewing the results of the formal assessments and results from the *IMPACT Articulation and Phonology Rating Scale*, the SLP is aware of the significant academic and social impacts of Mathew's articulation disorder. The SLP is preparing to create potential goals and present an intervention plan to Mathew's IEP team members. With the help of the *IMPACT Articulation and Phonology Rating Scale*, the SLP is able to explain Mathew's strengths and weaknesses, as well as how his weaknesses impact his academics and social interactions.

The SLP plans to start therapy by using a visual model and cues to teach sounds in insolation and then moving to the word and phrase level. The SLP will also work on building Mathew's confidence when he speaks.

References:

- American Educational Research Association, American Psychological Association, National Council on Measurement in Education, Joint Committee on Standards for Educational and Psychological Testing (U.S.). (2014). Standards for educational and psychological testing. Washington, DC: AERA.
- American Psychiatric Association. (2013). *Diagnostic and statistical manual of mental disorders* (5th ed.). Arlington, VA: Author.
- Anthony, J. L., Aghara, R. G., Dunkelberger, M. J., Anthony, T. I., Williams, J. M., & Zhang, Z. (2011). What factors place children with speech sound disorder at risk for reading problems? *American Journal of Speech-Language Pathology*, 20(2), 146–160. https://doi.org/10.1044/1058-0360(2011/10-0053)
- Bird, J., Bishop, D. V. M., & Freeman, N. H. (1995). Phonological awareness and literacy development in children with expressive phonological impairments. *Journal of Speech and Hearing Research*, *38*, 446–462.
- Crede, M. (2010). Random responding as a threat to the validity of effect size estimates in correlational research. *Educational and Psychological Measurement*, 70, 596–612.
- Danner, D. & Rammstedt, B. (2016). Facets of acquiescence: Agreeing with negations is not the same as accepting inconsistency. *Journal of Research in Personality*, 65, 120–129. https://doi.org10.1016/j.jrp.2016.10.010
- Dodd, B., Hua, Z., Crosbie, S., Holm, A., & Ozanne, A. (2006). *Diagnostic Evaluation of Articulation and Phonology* (U.S. ed.). San Antonio, TX: Pearson.
- Dollaghan, C. A. (2007). The Handbook for Evidence-Based Practice in Communication Disorders. Baltimore, MD: MD Brookes.
- Felsenfeld, S., Broen, A., & McGue, M. (1992). A 28-year follow-up of adults with a history of moderate phonological disorder: Linguistic and personality results. *Journal of Speech and Hearing Research*, *35*(5), 1114–1125. https://doi.org/10.1044/jshr.3505.1114
- Felsenfeld, S., Broen, A., & McGue, M. (1994). A 28-year follow-up of adults with a history of moderate phonological disorder: Educational and occupational results. *Journal of Speech and Hearing Research*, *37*(6), 1341–1353. https://doi.org/10.1044/jshr.3706.1341
- Foley, P. B. (2016). Getting Lucky: How Guessing Threatens the Validity of Performance Classifications. *Practical Assessment, Research & Evaluation*, 21.3, 1–23.
- Fudala, J. B. & Stegall, S. (2017). *Arizona Articulation and Phonology Scale Fourth Edition* (*Arizona-4*). Torrance, CA: Western Psychological Services.
- Furr, R. M. & Bacharach, V. R. (2008). Psychometrics: An introduction. Thousand Oaks, CA: Sage.
- Individuals with Disabilities Education Act. (2004). Section 300.8 child with a disability. Retrieved

- Jackson S., Pretti-Frontczak K., Harjusola-Webb S., et al. (2009) Response to intervention: implications for early childhood professions. *Language, Speech and Hearing Services in Schools* 40: 424–434.
- Leitão, S., & Fletcher, J. (2004). Literacy outcomes for students with speech impairment: Long-term follow-up. *International Journal of Language and Communication Disorders*, *39*(2), 245–256. https://doi.org/10.1080/13682820310001619478
- McCauley, R. J., & Strand, E. A. (2008). A review of standardized tests of nonverbal oral and speech motor performance in children. *American Journal of Speech-Language Pathology*, 17(1), 81–91. https://doi.org/10.1044/1058-0360(2008/007)
- McCormack, J., McLeod, S., McAllister, L., & Harrison, L. J. (2009). A systematic review of the association between childhood speech impairment and participation across the lifespan. *International Journal of Speech-Language Pathology, 11*(2), 155–170. https://doi.org/10.1080/17549500802676859
- McCormack, J., McLeod, S., McAllister, L., & Harrison, L. J. (2010). My speech problem, your listening problem, and my frustration: The experience of living with childhood speech impairment. *Language, Speech, and Hearing Services in Schools, 41*(4), 379–392. https://doi.org/10.1044/0161-1461(2009/08-0129)
- McLeod, S., & Baker, E. (2017). *Children's speech: An evidence-based approach to assessment and intervention*. Boston, MA: Pearson.
- McLeod, S., Daniel, G. R., & Barr, J. (2013). When he's around his brothers ... he's not so quiet": The private and public worlds of school-aged children with speech sound disorder. *Journal of Communication Disorders*, 46(1), 70–83. https://doi.org/10.1016/j.jcomdis.2012.08.006
- Mullen, R., & Schooling, T. (2010). The National Outcomes Measurement System for pediatric speech-language pathology. *Language, Speech, and Hearing Services in Schools, 41*, 44-60. https://doi.org/10.1044/0161-1461(2009/08-0051)
- Osborne, J. W. (Ed.). (2008). Best practices in quantitative methods. Los Angeles: Sage Publications.
- Paulhus, D.L. (2002). Socially desirable responding: The evolution of a construct. In H.I. Braun & D.N. Jackson (Eds.), *The role of constructs in psychological and educational measurement* (pp. 37–48). Mahwah, NJ: Erlbaum.
- Peña, E. D., Spaulding, T. J., & Plante, E. (2006). The composition of normative groups and diagnostic decision making: Shooting ourselves in the foot. *American Journal of Speech-Language Pathology*, 15(3), 247–254. https://doi.org/10.1044/1058-0360 (2006/023)
- Plante, E. and Vance, R. (1994) Selection of preschool language tests: A data-based approach. Language, Speech, and Hearing Services in Schools 25, 15 24.

- ProQuest. (2017). *The statistical abstract of the United States, 2017.* Lanham, MD: Bernan Press, an imprint of The Rowman & Littlefield Publishing Group, Incorporated.
- Spaulding, T.J., Plante, E., & Farinella, K.A. (2006). Eligibility criteria for language impairment: Is the low end of normal always appropriate? *Language, Speech, and Hearing Services in Schools*, 37(1), 61-72.
- Sweeting, H., & West, P. (2001). Being different: Correlates of the experience of teasing and bullying at age 11. *Research Papers in Education*, 16(3), 225–246. https://doi.org/10.1080/02671520110058679
- Westby, C. E., Stevens-Dominguez, M., & Oetter, P. (1996). A performance/competence model of observational assessment. *Language, Speech, and Hearing in the Schools*, 27, 144–156.
- Wetzel, E., Lüdtke, O., Zettler, I., & Bohnke, J. R. (2016). The stability of extreme response style and acquiescence over 8 years. *Assessment*, 23, 279–291.
- Zumbo, B. D. & Chan, E. K. (2014). *Validity and Validation in Social, Behavioral, and Health Sciences*. Springer.